

215W Photovoltaic module BP 3215B



BP Solar has been manufacturing solar wafers, cells and modules for more than 35 years. This experience shows that the best way to optimize module life and electrical energy production is to attend to every detail in design, manufacturing, process controls and testing. BP Solar's new 215W black module is designed to bring you the highest lifetime value and offers the following benefits:



Long lasting, innovative frame design

The aluminum frame has a rounded profile for better handling comfort and is optimized for use with anti-theft bolts to increase security. It can withstand heavy snow loads (5400Pa - 112.8lb/ ft²) even in end mounting.



Uniform appearance, aesthetically-pleasing Black frame and back sheet ensures the most attractive

photovoltaic solution, maintaining the clean appearance of your roofline.



Improved reliability with effective cooling

Integrabus[™] technology ensures reliable cable management while positioning the bypass diodes and junction box away from the cells for cooler operation and greater energy production.



Flexible mounting and reduced soiling losses

Increased distance between cells and frame, and an enhanced design to push the laminate to the front, ensures that dirt accumulation will not shadow cells, even in landscape mounting, thus maximizing energy production.

Guaranteed to last

BP Solar is one of the world's leading solar companies. Our internal testing standards go well beyond international requirements, and our products are backed by a 5-year workmanship guarantee and 25-year power warranty.

09 4093US-1 10/09

215W Photovoltaic module

BP 3215B

Electrical characteristics

	(1) STC 1000W/m ²	(2) NOCT 800W/m ²
Maximum power (P _{max})	215W	154.8W
Voltage at P max (V mpp)	29.1V	25.9V
Current at P max (Impp)	7.4A	5.92A
Short circuit current (I sc)	8.10A	6.56A
Open circuit voltage (V 🛛 «)	36.5V	33.2V
Module efficiency	12.9%	
Tolerance	-3/+5%	
Nominal voltage	20V	
Efficiency reduction at 200W/m ²	<5% reduction (efficiency 12.2%)	
Limiting reverse current	8.10A	
Temperature coefficient of I sc	(0.065±0.015)%/C	
Temperature coefficient of V oc	-(0.36±0.05)%/C	
Temperature coefficient of P max	-(0.5±0.05)%/C	
⁽³⁾ NOCT	47±2°C	
Maximum series fuse rating	20A	
Maximum system voltage (U.S. NEC rating)	600V	
Yelues at Standard Test Conditions (STC): 1000W/m ² irradiance, AM15 solar spectrum and 25°C module temperature Xelues at 800W/m ² irradiance, Nominal Operation Cell Temperature (NOCT) and AM15 solar spectrum Xominal Operation Cell Temperature: Module operation temperature at 800W/m ² irradiance, 20°C air temperature, 1m/s wind speed		

All solar modules are individually tested prior to shipment; an allowance is made within our factory measurement to account for the typical power degradation (LID effect) which occurs during the first few days of deployment.

Mechanical characteristics

Solar cells	60 polycrystalline 6" silicon cells (156x156mm) in series	
Front cover	High transmission 3.2mm (1/8th in) glass	
Encapsulant	EVA	
Back cover	Black polyester	
Frame	Black anodized aluminum (Universal II)	
Diodes	Integrabus [™] with 6 Schottky diodes	
Junction box	Potted (IP 67); certified to meet UL 1703 flammability test	
Output cables	4mm ² cable with latching MC4 connectors Asymetrical cable lengths: (-)1250mm (49.21in) / (+)800mm (31.50in)	
Dimensions	1667x1000x50mm / 65.63x39.37x1.97in	
Weight	19.4kg / 42.8lbs	
All dimensional tolerances within	+0.1% unlact otherwise stated	

Warranty

- Free from defects in materials and workmanship for 5 years • 90% power output over 12 years
- 80% power output over 25 years

Certification

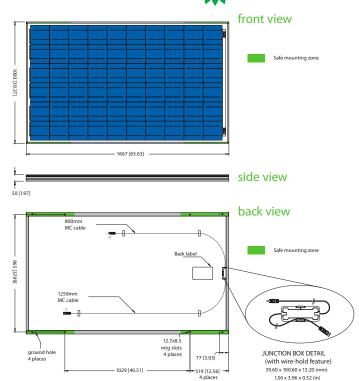
UL 1703 Standard for Safety testing is in process by Intertek ETL (Class C fire rating)

Manufactured in ISO 9001 and ISO 14001 certified factories

- Module electrical measurements are calibrated to World radiometric reference via third
- party international laboratories

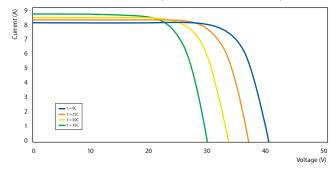
This data sheet complies with the EN 50380 requirements.

For more information on this product and our full-range of solutions, contact Ameresco at 1-855-43-SOLAR PS-3620-01-0/11 02 00.0

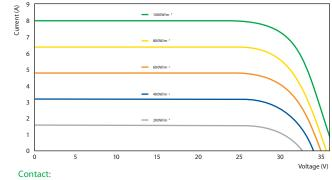


Dimensions in mm [in]

Dependence of the temperature



Dependence of the irradiance



Find more information in: www.bpsolar.com

Your BP Solar partner

09 4093US-1 10/09 ©BP Solar 2009



